



McMinnville, Oregon



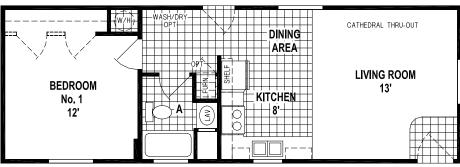
Factory Direct Homes Phone: (888) 973-2286 www.SkylineFactoryDirectHomes.com

Factory Direct Homes is a licensed DBA of NW Homebuyers.net



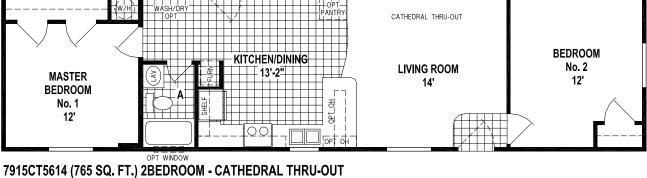






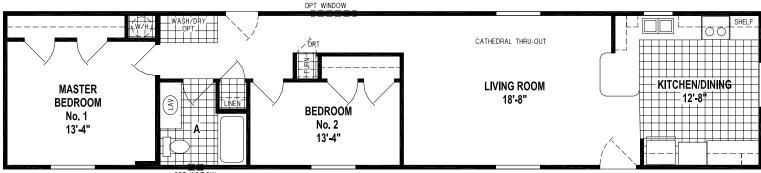
7923CT/4014 (546 SQ. FT.) 1BEDROOM - CATHEDRAL THRU-OUT

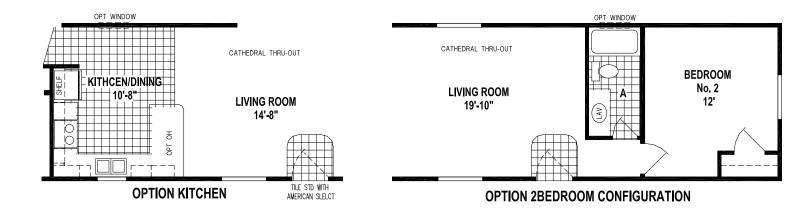




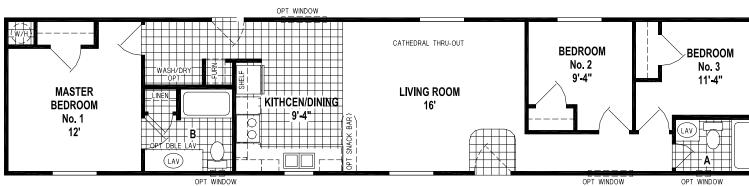






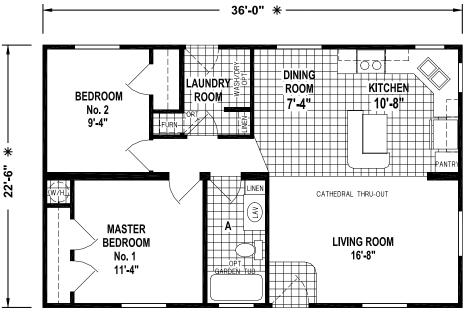




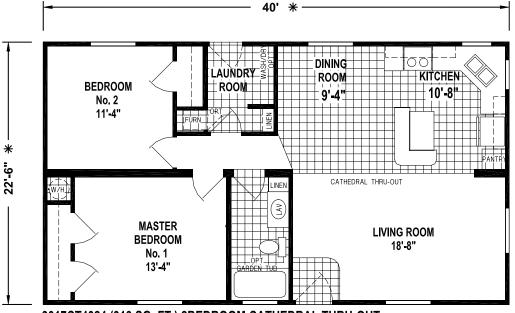


Ramada

24 Series

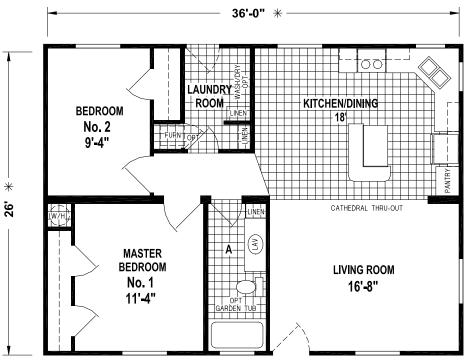


9082CT/3624 (822 SQ. FT) 2BEDROOM CATHEDRAL THRU-OUT

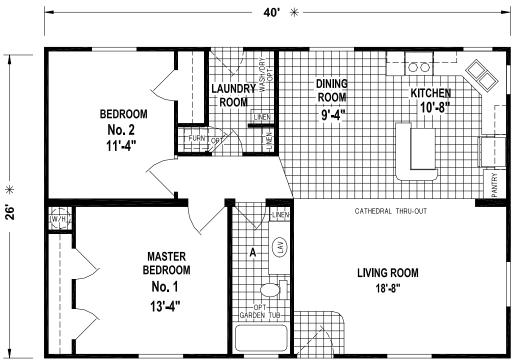


9017CT4024 (913 SQ. FT.) 2BEDROOM CATHEDRAL THRU-OUT

4



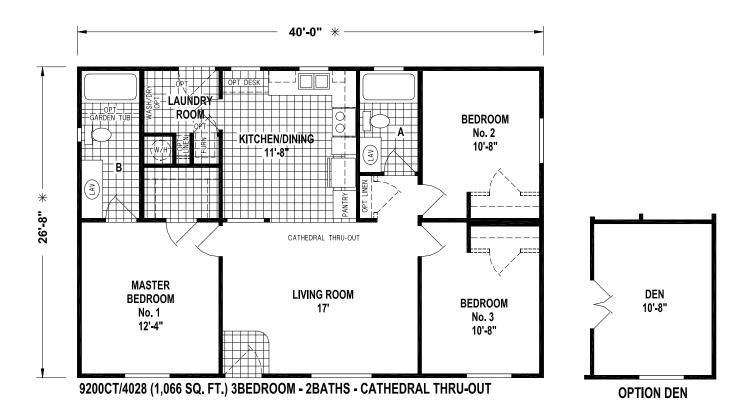
9282CT/3628 (946 SQ. FT.) 2BEDROOM - CATHEDRAL THRU-OUT

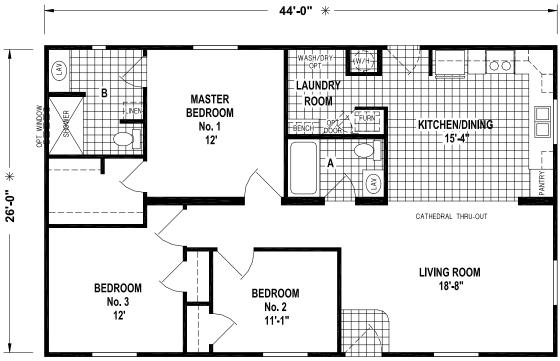


9217CT/4028 (1,050 SQ. FT.) 2BEDROOM - CATHEDRAL THRU-OUT

Ramada

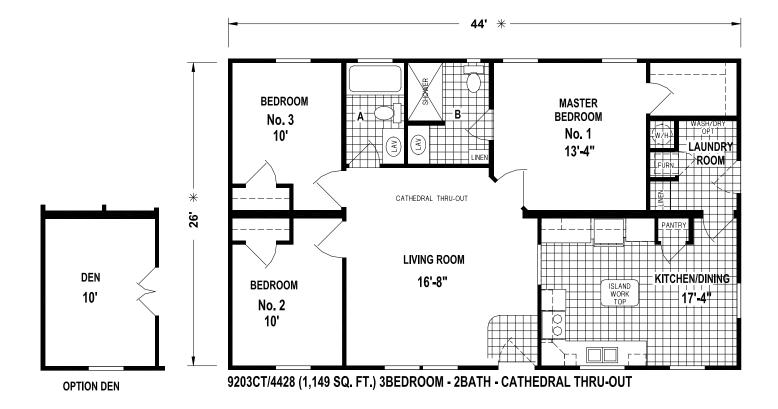
28 Series





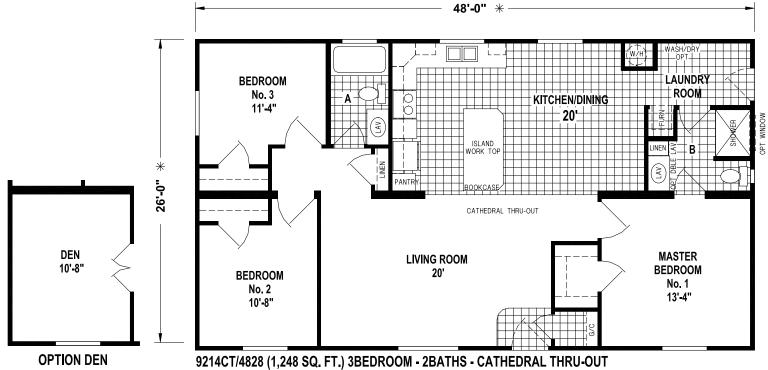
9250CT/4428 (1,144 SQ. FT.) 3BEDROOM - 2BATHS - CATHEDRAL THRU-OUT

28 Series



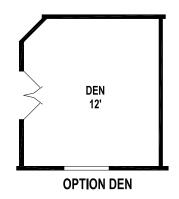


OPTION LAUNDRY ROOM





9231CT/5628 (1,493 SQ. FT.) 4BEDROOM - 2BATHS - CATHEDRAL THRU-OUT





Ramada

Ramada "VALUE" 14/24/28 Series

Standard Features

Construction Features

- 30# Roof Load
- 25 Year Fiberglass Class "A" Fire Rate Shingles
- Nominal 3/12 Roof Pitch
- 12" Eaves on 24 & 28 Wides
- 90" Sidewall Height
- Cathedral Ceilings Throughout
- Detachable Hitches
- 2x4 Sidewalls, 16" O.C.
- 2x6 Floor Joists, 16" O.C.
- Tongue & Groove Floor Decking
- Low "E" Insulated Vinyl Windows
- 36" 6-Panel Fiberglass Front & Rear Doors w/Deadbolts
- James Hardie Fiber Cement Siding
- 6' Accent Dormer over Front Door
- 30 Gal. Electric Water Heater w/Dual Element
- Graduated Fiberglass Heat Ducts
- 200 amp Service
- Electric Furnace
- Plumbing for Washer
- Wire for Dryer
- Wire for Freezer in Specific Models
- Whole House Water Shut-Off at Main
- Copper Wiring
- Smoke Detectors
- Exterior Receptacle w/GFI Breaker
- Exterior Light at All Exterior Doors
- Code Insulation (R-14 Floor, R-11 Walls, R-25 Ceilings)
- Residential PEX Water Lines
- Ventaire IV Attic Fan

Kitchen

- White or Black Whirlpool Appliances
- 18 cu. ft. Frost Free Refrigerator
- 30" Deluxe Range w/Glass, Clock & Timer
- Solid Oak or Mahogany Hardwood Cabinets w/Hidden Hinges
- Fully Extended Drawer System w/Ball Bearing Guides
- 6" Laminate Backsplash w/Laminate Edge
- Stainless Steel Sink w/Single Lever Faucet
- Island Work Top (Specific Models)
- Bank of Drawers

Living Areas

- Complete Tape & Textured Painted Walls
- Choice of Skyline White, Patience, Skyline Tan or Ivorie Custom Paint
- Carpet & Rebond Pad in Bedrooms, Living Room & Hall
- Oak or Mahogany Window Casings & Trim
- White Raised Panel Interior Passage Doors
- Entry Lino
- Oak or Mahogany Base Board in Living Area & Bedrooms

Baths

- 60" Fiberglass Tub / Showers
- 6" Laminate Backsplash w/Laminate Edge
- China Lavy Sinks
- Power Vent Fan w/Light
- Elongated China Commodes
- Oak or Mahogany Cabinets

Compare Our Features and Values to ANYONE!



For your comfort and safety, Skyline home designs are approved and inspected for conformance to Federal standards

* Dimensions stated to industry standards. Width and length dimensions are nominal and are not to be used for setup of home on site; consult selling retailers for exact specifications. Overall length does not include approximately four foot hitch. The square footage is approximate and based upon nominal exterior floor size. Room sizes are measured from floor ends and wall centers.

Because of progressive product improvement, all prices & specifications are subject to change without prior notice or obligation to Skyline Corporation.

Your Retailer, an independent contractor, who is not an agent of Skyline Corporation, is the party responsible for your purchase contract and any additions, deletions, alterations, or attachments made to or in your home.



